
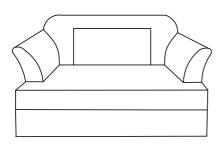
## **ASSEMBLY INSTRUCTIONS**

Style # 2053BL-C Chair

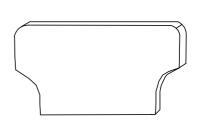


It is recommended that this item should be assembled by two adults

## Part List:

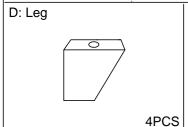


A Seat



B Backrest

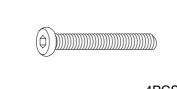
## Hardware List:



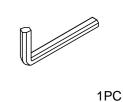
E: Flat Washer



F: Bolt

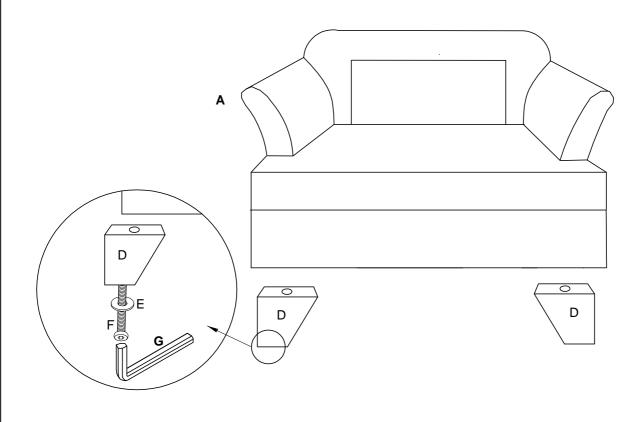


G: Allen Wrench



4PCS

Step 1: Attach Legs D to the bottom of Seat A using Flat Washers E and Bolts F.



Step 2: Attach Backrest B to Seat A.

